

CREATING A MORE FLEXIBLE SPACE

Audience spaces come in every size, shape, and form today – ranging from intimate performance halls to the largest arenas in the world. At Hussey Seating, we know you need a seating solution that provides the greatest flexibility to make the most of your space.

Hussey Seating has a long tradition of providing high quality seats and cutting edge telescopic systems. All our expertise comes together in our line of telescopic platforms to deliver the form, fit, function, finesse and flair that multi-use facilities have been waiting for.

We know that the key to developing and providing the perfect seating solution is an understanding of each customer's unique needs. We start by listening, then collaborate with you to create the telescopic seating solution that will fulfill your vision and create the perfect audience seating for your space.

TELESCOPIC PLATFORM SEATING

| SOLUTIONS | | APPLICATIONS | 5 |
|------------------------------|-------|-------------------------|-------|
| MAXAM+™ | 2 | Wall Attached | 15 |
| New Dimension of Comfort | 4 | Reverse-Fold | 16 |
| Seating Options | 5-6 | Recessed | 17 |
| The Total Package | 7-9 | Portable & Freestanding | 18 |
| Seating Customization | 10 | | |
| Understructure | 11-12 | SPECIALTY PLATFORMS | |
| Rail Options / Media Platfor | m 13 | MXP | 19-21 |
| Other Options | 14 | MXP Understructure | 22 |
| | | Hussey Seatway | 23-24 |
| the second | | North Contraction | |
| | | Discussional Data | |

Resources

Cover Photo MAXAM+™ Telescopic Platform w/ Quattro Chairs Xavier University • New Orleans, LA Landis Construction

GREAT PERFORMANCES

Multi-use environments like gymnasiums, arenas, convention centers, and performing arts facilities that demand multiple, flexible seating configurations greatly benefit from Hussey Seating[™] telescopic platform seating. Safe, easy bleacher operation, reliable performance, great looks, smart seating upgrades and the seating industry's best warranty make Hussey Seating telescopic platform seating your star player.

MAXAM+[™] Telescopic Platforms are expertly engineered to meet the seating needs of a wide variety of applications and venues, from school auditoriums to small and mid-size sports and entertainment arenas. Endlessly configurable and easily upgradeable, MAXAM+ lets you reclaim the most indoor event center floor space and make the most of your facility's seating budget.

MXP[™] Telescopic Platforms are built strong and smart for multipurpose event centers like professional arenas, convention centers, and community event centers. Providing maximum performance and reliability, ease of setup and operation, and the premium upholstered seating your customers demand, MXP combines the best of operational functionality with spectator luxury.

Great for "black box" auditoriums and theaters, Hussey Seatway™ Telescopic Platforms provide a space-saving retractable 'space frame' seating platform that can also deliver the fit, finish and stylish comfort to satisfy the most sophisticated audiences. Hussey Seatway is completely customized for your performance space and tailored to your seating needs.

> MAXAM+ Telescopic Platform w/ Upholstered Metro Chairs Eden Hall • Gibsonia, PA Eckles Architecture

MAXAM+[™] TELESCOPIC PLATFORM

1950 1940 1938 1937 1929 1928 1927 1995 1994

206

Available with our full line of seating from our premiere Quattro, Gallery, and Metro lines, to budget friendly Premia or Courtside seating collections. MAXAM+ is great for small to medium size entertainment facilities. With features like custom and variable rise, tapered sections and extruded aluminum decking, MAXAM+ is ready to perform in the most demanding audience environments. Whether it's a full house for game day in your arena, or opening night for a major production in your performing arts center, we can provide the solution to execute your vision and meet the unique needs of your facility.

MAXAM+ Telescopic Gym Bleacher w/ Metro Chairs Montanta State University • Bozeman, MT Tutt Construction

111

A New Dimension of Comfort

With the wide variety of seating solutions that MAXAM+[™] can support, a comfortable seating solution is just around the corner. All seats are available in both telescopic and fixed versions, allowing an aesthetic continuity throughout a facility.

Easily fitting into both new and existing facility dimensions—our telescopic seating systems allow easy adjustment and make future maintenance, chair replacement and upgrading a breeze. State-of-the-art composite finishes and fully integrated systems allow maximum seating—while providing patrons with a singularly comfortable seating experience.



A-B Quattro Classic Series

Shown as a Forward Fold. Available in nose mount, fixed, and portable stacking options. The Quattro Classic Series blends the comfort of a premium auditorium chair with the flexibility of telescopic seating platform, making these high value locations truly the best seats in the house. Designed to decrease labor costs and changeover time, platforms with Quattro Classic can efficiently change from stored to event-ready with each staff member operating rows of up to 14 chairs at a time for a single operator.

C. Gallery 3

Shown as Fold Down Upholstered. Gallery 3's contemporary European styling gives your facility a fresh look and enhances the experience of your patrons.

With multiple chair widths available, your attendees will enjoy even lengthy performances. Available in manual, lift-assist, and semi-automatic, these rail mounted seats with a surprisingly slim envelope can be event ready with minimal effort.

MAXIMUM SEATING OPTIONS

Ranging from fold-down chairs and benches to polymer gym-seat modules, MAXAM+™ telescopic platforms can support a wide variety of audience seating options.

CourtSide™ Modular Gym Seats

Designed to fit anywhere on your MAXAM+ units, CourtSide is completely modular. CourtSide seat modules, backrests and seat spacers are just the ticket for seating spectators in truly comfortable bleacher seats – a welcome surprise for your fans. You can use all three types of modules throughout your gym, or mix and match to create different levels of seating within the same bleacher bank. Easily create a first row of integrated team seating, or build a section of reserved VIP seating for season ticket sales to your boosters.

Seating Options



Metro Upholstered and Polymer

Metro's innovative and distinctive design incorporates both comfort and style. The entire seat is molded using advanced engineering polymers, and is available in 18", 19", 20", 21", and 22" (450 mm, 475 mm, 500 mm, 525 mm, and 550 mm) standard widths (or any variation in-between). Metro has a full line of arm options including polymer, upholstered and wood, as well as cup holders, and many other accessories.


Premia Upholstered

With a sprung foam seat and back, the fully upholstered Premia chair offers big comfort in a small package. This lowmaintenance chair with folding backrest offers an innovative way to provide ergonomic comfort in a compact individual chair with semi-automatic operation.

Seating Customization



Premia Polymer



The same design as the Premia Upholstered, the Premia Polymer is an affordable alternative with the increased durability that Polymer offers. No sacrifice to design is necessary as Polymer options come in 19 different colors to match your desired color palette.

Upholstered Bench Seats | Club Bench

The Club Bench closes into a small space, allowing for a minimum rise per row of just under 10¹/₂" (260 mm). The manual folding, preformed plywood seat and back come with your choice of upholstery. Also available without the backrest.

CourtSide 12 and 10 with Backrests

Ergonomically designed for maximum comfort to provide ideal low- and mid-back support. Also engineered for maximum fan safety and easy bleacher cleaning. One person can raise or lower up to seven interconnected backrests at a time to minimize labor and operational costs.

THE TOTAL PACKAGE

From our brand new XtremeLogo[™] bleacher graphics that make your gym come alive to our Clarin® portable logo chairs, the Total Package Graphics Program helps create the ultimate gymnasium. Inspire your team, students and community with vibrant colored rails, spirited CourtSide[™] Contour Backrests, integral CourtSide seat graphic logos, vivid Safety End Closure Curtain graphics, exciting Media Platform Rail Sleeve graphics, and our sleek new StepSigns[™] and CourtSigns[™]. The customization options are nearly endless!

"The bleachers have generated a great deal of school pride with our student body. The kids are so proud when players from opposing schools come into the gym and comment on how beautiful the bleachers are. They've turned a nice gym into a state of the art gym...it's stunning!"

Dennis Walton, CAA, Athletic Administrator Biddeford High School, Biddeford, Maine



XtremeLogo

The cornerstone of the Total Package Graphics Program, the XtremeLogo places your school's mascot or logo on a grand scale in the center of your bleacher sections. Using a proprietary graphic transfer process, your XtremeLogo is permanently bonded to the CourtSide bleacher seats – no peeling, scuffing or scratching. Whether the bleachers are opened or closed, your logo will impress.

Clarin Portable Sideline Chairs

The choice of colleges and pro teams nationwide, Clarin portable chairs offer state-of-the-art logo customization for backs, seats and even seat gussets. Durable, full-color imprints of your mascot, logo, and spirit message give bigleague sideline impact. Clarin's proven worry-free dependable performance is legendary, delivering decades of service with the flexibility of interchangeable seats and backs.

CourtSide™ Graphic Logos

CourtSide gym seat modules offer a spot for every fan to see your school's logo or mascot at the end of each seating area. These durable, full-color custom graphic logos can even be individually customized for section designation.

100

11 11



StepSigns™

These ultra-durable full-color signs are pre-applied to the front of bleacher aisle steps during manufacturing. Offering full-color to single color imprinting, they are a great place to remind students, fans and competitors of your school motto or spirit message.



CourtSigns™

Featuring the same material and imprinting options as StepSigns, CourtSigns are pre-applied to the bleacher skirt boards during manufacturing. Their longer runs and placement make them ideal for ringing the court with your school name.

Media Platform

The rail sleeves of both detachable or permanently installed Media Platforms are the perfect spot to bring together your full-color logo, mascot, school name and spirit message to top off your bleachers with a message visible from anywhere in your gym.

THE TOTAL PACKAGE (cont.)



Portable Chair Storage Carts

Put an end to haphazard sideline chair storage with our specially engineered Clarin[®] chair storage carts. Make set-up and break down a breeze by using stacking, hanging, flat or studio carts to keep your chairs organized and all in one place.

Backrests and Seat Spacers

Contrasting color CourtSide[™] CB contoured bleacher backrests deliver truly comfortable bleacher seating and turn up the spirit. They can be incorporated anywhere on your bleachers, with or without seat spacers.



Safety End Closure Curtain

MAXAM® bleacher end curtains boost gym security while displaying your school pride. Vibrant full-color customization can run all the way off the edges in large full-bleed designs to wow people with your spirit as soon as they walk in the door.

Auto-Rotating Center Aisle Rails

This Patent pending rail is permanently mounted to the bleacher, and automatically rotates to the proper open or closed position as you operate the bleacher with the push of a button. No tools, no labor, no more missing or improperly positioned rails.



Colored Rails Your bleacher aisle, end, front and rear rails carry on your school's color scheme in one or more colors. Choose from a variety of standard

out school pride with a punch of color.

color options or custom color matching to bring



SEATING CUSTOMIZATION



Signature Logo Program Your local Hussey dealer will work with your community or school to develop a logo design

that makes everyone proud. With the MAXAM+ Signature Logo Program, it is easy to create the most colorful and spirited bleacher logo design.

Standard Colors

The CourtSide[™] XC10 and XCS12 are available in 15 standard colors (top 3 rows) and Metro is available in all 19. For accent lines, attention-grabbing signature logos or sticking with a solid color theme, select CourtSide or Metro as your ideal seat. Production polymer and powder coat colors can vary from printed samples shown, so Hussey makes sample chips available upon request. Custom color matches are also available.

Flex-Row[™]

Create an endless variety of lock-in configurations to accommodate constantly changing needs like team seating, wheelchair access and scorer's tables. Available with CourtSide™, Metro™, Club Bench and Gallery 2 seating.





- A. Posi-Lock™ LX
- B. Nose & Riser Beam
- in less rolling friction.

UNDERSTRUCTURE

Performance, Flexibility and Safety

These automatic row locks prevent accidental closure when the system is in use. This patented, innovative, low-profile design minimizes the chance of accidental damage, ensuring consistent operation.

These rolled form structural members provide continuous deck support, and are through-bolted to the frame and stabilizers. These designs deliver unparalleled strength, durability and rigidity.

C. Continuous Positive Interglide

This interlocking glide system is a rigid, one-piece formed design which tracks better and operates easier than systems with 1/2" (13 mm) row to row engagement. The 10" (254 mm) minimum interlock provides the industry's most rigid, stable design. Our wheels are 5" (127 mm), resulting

D. Captive Interlock & Adjustable Row Stops

The Captive Interlock System engages and aligns deck to deck. In addition, MAXAM[®] can be configured for three different row-spacing setups-adjustable on-site if required. MAXAM incorporates three stabilizer assemblies per section to provide improved tracking and stability.

E. Independently Locking Flex-Row[™]

Each Flex-Row is equipped with an independent self-locking mechanism to deliver maximum flexibility, performance and safety.

F. Full-Length Captured Decking

Decking is captive in the riser beam and rests on the nose, firmly secured by the seat bracket. This system provides a stiff, secure walking surface with no exposed hardware. MAXAM is the only telescopic gym seat that utilizes transverse decking, using decking materials in accordance with their industry span rating. Thoroughly load tested and independently verified, MAXAM's continuous full-length deck support system provides an enhanced level of performance, safety and stability.

G. Slant Frame Design

Load-tested and certified for 30 tier single stack sections up to 25' 6" (7772 mm), our slant frame design delivers improved cantilever strength and capacity. It also simplifies the installation process, reducing downtime for the facility. Critical support areas are all fastened with bolts, lock washers and hex nuts. Only MAXAM incorporates a steel to steel connection where the frame meets the wall, creating a stronger union and a safer gym seat.

H. Tension Bracing

Through bolted to the frame to provide additional stability. All bracing is coined to remove sharp edges, and all ends are rounded for safety.

Rail Options



New Auto-Rotating Center Aisle Rails

Hussey's breakthrough center handrail design ensures your patrons will always find a secure handhold while moving up or down the aisles - while dramatically reducing the labor of properly opening or closing your gym bleacher. This Patent pending rail is permanently mounted to the bleacher, and automatically rotates to the proper open or closed position as you operate the bleacher with the push of a button

Colored Rails (Left)

Carry your color scheme throughout the facility with one or more of our palette of standard colors to show your school spirit. Aisle rails, end rails and front or rear rails can all be customized to match your school colors. Ask your Hussey dealer for more information.



Center Aisle Hand Rails Safety rails include fixed, folding and removable options and feature a safe, fully closed design.



Fixed Front and Rear Rails

An ideal solution for truncations, elevated front aisles, freestanding, portables and reverse fold systems. All rails maintain a consistent design appearance.

Fold & Stow Center Aisle Hand Rail

Requires no tool and stores on the deck in the bleacher's closed position. Rail rotates and snaps into place.

Self-Storing End Rails

This stylish self-storing rail is designed to meet the most stringent codes for rail loading and sphere passage. Add 12" (305 mm) to bank length for each railed end.

Powerglide[™] Automatic Aisle Rails

Maximum safety with minimal effort. Open, the rail provides almost continuous support down the aisle. The rails automatically fold to the closed position as the bank closes.

Other Options









Media Platform

Perfect for videotaping, photography, radio broadcasting or team talent scouting, the Hussey Media Platform creates a workable space for covering all the action. Optional rail sleeves can be customized to promote school spirit or generate revenue.











Safety End-Closure Curtains

Prevent unauthorized access to the underside of the bleacher, misuse that can result in injury, vandalism and potential liability risk. With Hussey Safety End-Closure Curtains, you can boost gym security while displaying your school pride. Built school-tough, they work beautifully and securely on new or existing bleachers. And Hussey offers the capability for full-bleed designs-including photographs. When paired with the CourtSide™ graphic logo, you can carry your school's identity throughout the gym.



CourtSide Graphic Logo



Aisle Steps

Intermediate steps at each vertical aisle are mounted to the deck providing codecompliant rises and tread depth. Steps are fitted with non-skid strips and offer rounded edges to enhance safety.



Motion Monitor

Audio-visual warning for an integrally powered unit that provides a flashing light with self-contained warning horn. Rated at 85 dB. it activates when bleachers are in motion



Limit Switch Limit switches ensure the motor stops once the bank is completely open or closed.



Portable power permits one person to open and close manual sections by moving the tractor from section to section. Operates on standard 115 volt 20 amp service.



Integral Power

MAXAM[®]'s Powered Frame design applies force where needed—at the frames—and allows for better tracking over uneven floors. With five power options available, you buy only the power you need.



Elevated Front Aisle

Elevated front aisles start at various heights and run the length of the first row of the bleacher. EFA's improve sight lines and are ideal installations for hockey rinks and more. All can be outfitted with front rails, end rails, front panels or access stairs. An ideal solution to facilitate egress and accommodate your individual building requirements. Access stairs can be added as an option.

WALLATTACHED

Our most popular telescopic gym seating solution. Wall attached systems are supplied in 3 to 30 tier banks, are extremely adaptable, and efficiently recover floor space, allowing you to easily get the most out of your facility at all times.

MAXAM+™ Telescopic Platform with Metro™ & CourtSide™ Seats Indiana University-Purdue University Fort Wayne • Fort Wayne, IN Lee Company



Wall Attached Closed

Pendant Control

Pendant controls allow the operator to see the entire bank as it opens and closes—an important safety precaution. The pendant control can be easily removed to prevent unauthorized use.

Wireless Remote Control

All of the built-in safety features of our standard pendant control, with the additional convenience and freedom of movement offered by wireless operation.

LOOPDARY HO TUNNEL





REVERSE-FOLD

Often utilized for balcony seating areas, reverse-fold systems retract from back to front to create additional space behind the unit. This space can be used for practice areas, batting cages, volleyball, gymnastics or any wide array of uses. Add back panels for a cleaner look, more versatility and improved safety.

Name and Address of Street of Street

MAXAM+™ Telescopic Platform w etro™ Chairs



Reverse-Fold Delayed Action

Further increase your usable space by up to 3' (914 mm) with MAXAM's delayed action feature. The entire closed bleacher stack moves forward on a linkage to recover additional floor space.

RECESSED

This system utilizes a pocket in the wall to house the bleacher when closed. The ends may or may not be exposed, and the bleacher is hidden from view typically under a balcony or mezzanine.

anna manually

and manufactures, second as 1 and anononicalitically setting 11 and mandeller the the the

Recessed bleachers are outfitted with upper and lower tracking guides, removable end rails, and can accommodate custom transition steps to the balcony when required.




Traveling Units



ILIIIIII.

vil pelängelangelas felangelangelans flangelandiginget providing addings.

A hybrid of recessed and portable banks, traveling units use integral power to drive the entire bank from one setup position to another. Set-up time is greatly reduced compared to individual portable sections.





Portable

Freestanding



Portable Closed

PORTABLE&FREESTANDING

These bleacher sections allow you to easily move and store bleachers where you want them. Create any number of custom seating layouts for different events. Units may be equipped with locking floor pintels for extra safety and security.

With a heftier rear column that's permanently secured to the floor, these bleachers provide design flexibility for buildin support wall loading or where wall loading is marginal.

MAXAM® Telescopic Bleacher w/ Metro Chairs Fantasy Springs Resort Casino • Indio, CA Herk-Edwards, Inc.



Portable Dolly

Most economical for large number of small portable sections. Two dollies are required to move one section. Maximum section weight of 4000 lbs (1800 kgs).

Integral Dolly

Ideal for high tier units, the integral lifting mechanism allows your staff to move multiple portable sections without additional equipment. Four mechanical screw jacks lift the unit and 12 large wheels allow for effortless transportation of your bleacher. Maximum section weight of 7000 lbs (3150 kgs).

MXP TELESCOPIC PLATFORM

Featuring an amazingly stable and durable telescopic platform that accommodates Hussey's premium seating styles, MXP is expertly engineered for arenas to save time and labor costs while providing the most comfortable and luxurious telescopic platform seating experience available.

MXP Telescopic Platform w/ Metro™ Chairs Bryce Jordan Center • State College, PA C.M. Eichenlaub Co.




Integrated Program Supports


MXP platforms offer nearly endless customization options for professional arena needs. Adding Integrated Program Supports to an MXP platform allows the section to be truncated at any row. You get the flexibility of choosing how many rows each section needs, on-demand. Engaging this feature is quick and easy with no extra personnel, parts or labor required, and the section is completely stable no matter where it is truncated.


Heavy-Duty Arena Features

MXP platforms focus on delivering on-the-spot configuration flexibility. Completely independent powered sections accommodate nearly any concert configuration easily and change over quickly. Railings can be customized to attach to any row within sections for maximum flexibility and to deliver the crowd control often required by popular tours. Best of all, railings store right on each section to eliminate loose parts and storage hassles.









Professional Grade Style, Comfort & Functionality

MXP platforms are designed to support fully upholstered chairs – even premium VIP chairs from our Quattro[®] Collections.

Accommodating up to a 39 %" (1M) premium seat back, your patrons will love the look and feel of MXP. With deeper row spacing, more legroom and our premium upholstered chair options, telescopic seating has never been more comfortable.

Plus, our new chair mounting system delivers the most stable, solid telescopic seating experience available today - one with the feel of a fixed auditorium chair and the flexibility of a telescopic platform.

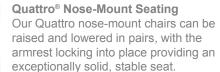
No matter what chair you choose, it folds flat into the telescopic platform. MXP platforms and the chairs it supports are professional arena grade – designed to withstand the rigors of multiple changeovers a day.



MXP Telescopic Platform w/ Quattro™ Nose Mount Chairs Bridgestone Arena • Nashville, TN Populous / Hart Freeland Roberts, Inc.

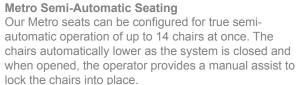
MXP[™] Seat Options







Quattro Forward-Fold Seating Setup and changeover is fast and easy with a single operator by simply unlocking our Quattro forward-fold upholstered chair rows and raising or lowering up to 14 seats at a time.









MXP[™] Understructure Flexibility, Safety, Performance & Reliability

The understructure of any telescopic platform is the backbone of the system, and MXP's understructure is engineered to provide maximum flexibility, safety, performance and reliability. Utilizing Hussey's proven vertical frame design, MXP accommodates rises from 4"-24" (102-610 mm), row spacing from 32" - 39 3/8" (813mm - 1M) in 1" (25 mm) increments, and tapered sections up to 22 ½ degrees, providing maximum seating configuration flexibility.

A. Soft-Start Steerable Power

The most efficient system in the industry, our Soft-Start Steerable Power system utilizes existing power sources, has a controlled start to prevent wear and tear on the system and your facility, and allows a single operator to steer the section and fine-tune its final position.

B. Fully Captive Interlocks

Providing the ultimate in safety and performance, fully captive upper and lower interlocks ensure the frames can never separate. Plus, the upper interlocks provide a stable, locked deck when loaded so your audience will feel as safe and stable on the 30th row as on the first.

C. Adjustable Cantilevers

Creating an exceptionally quiet deck and better overall operational performance, the adjustable cantilevers eliminate friction points during open/close.

D. Tubular Knee Bracing

Designed to withstand heavy use and heavy loads, the tubular knee braces provide a safe, rigid walking surface.

E. Lower Captive Interlocks

The lower interlock design nests completely, permitting a zero-offset between tiers that minimizes the closed footprint of the system. Pre-tension guide rods cannot be bent or disengaged resulting in smooth, reliable operation every time.

HUSSEYSEATWAY

Hussey Seatway has long established itself as a leader in the design, manufacture and installation of retractable and fixed seating systems. Working with clients in the UK and worldwide, Hussey Seatway is an experts in the development of practical, effective and high-quality seating solutions.

We are a solution and customer orientated company which, backed up with our design expertise enables us to engineer space to our customer's advantage allowing their visions to be achieved.



vw.husseyseatway.com

Seatway TP Platforms w/ Gallery 2 Chairs Kings School • Chester, UK Child Graddon Lewis Architects

Seatway Seating Options



Club Bench


The Club Bench closes into a small space, allowing for a minimum rise per row of just under 10½" (260 mm). The manual folding, preformed plywood seat and back come with your choice of upholstery. Also available without the backrest.

Arts PC

A premium, nose mounted chair with unique folding action and auto armrests, the Arts PC chair closes down into a small space, allowing a standard row rise of only 10¹/₂" (260 mm). Available in a range of chair widths, with high quality finishes and accessories.



Gallery 3 Availabe in a variety of widths, with or without armrests and in a variety of upholsteries, the Gallery 2 chair features a slim and elegant profile, great for a wide range of auditorium seating.



Metro[™] Polymer and Upholstered Sleek, slim and easy to install, the Metro chair comes in a variety of widths and color options.

Dimensional Data

* See Dimensional Notes below

| MAXAM+™ Open Dimensions | | | MAXAM+ Closed | | | |
|-------------------------|----------------|-------------------|----------------|-------------------|--------|------|
| Number of Rows | 30" Spacing | 762 mm Spacing | 33" Spacing | 838 mm Spacing | | |
| 2 | 3'-10" | 1168 | 3'-10" | 1168 | 3'-10" | 1168 |
| 3 | 6'- 4" | 1930 | 6'-7" | 2007 | 3'-11" | 1207 |
| 4 | 8'-10" | 2692 | 9'-4" | 2845 | 3'-11" | 1207 |
| 5 | 11'- 4" | 3454 | 12'-1" | 3683 | 4'-0" | 1219 |
| 6 | 13'-10" | 4216 | 14'-10" | 4521 | 4'-0" | 1219 |
| 7 | 16'-4" | 4978 | 17'-7" | 5359 | 4'-0" | 1219 |
| 8 | 18'-10" | 5740 | 20'-4" | 6197 | 4'-1" | 1245 |
| 9 | 21'-4" | 6502 | 23'-1" | 7036 | 4'-1" | 1245 |
| 10 | 23'-10" | 7264 | 25'-10" | 7874 | 4'-2" | 1270 |
| 11 | 26'-4" | 8026 | 28'-7" | 8712 | 4'-2" | 1270 |
| 12 | 28'-10" | 8788 | 31'-4" | 9550 | 4'-2" | 1270 |
| 13 | 31'-4" | 9550 | 34'-1" | 10389 | 4'-3" | 1295 |
| 14 | 33'-10" | 10312 | 36'-10" | 11227 | 4'-3" | 1295 |
| 15 | 36'-4" | 11074 | 39'-7" | 12065 | 4'-4" | 1321 |
| 16 | 38'-10" | 11836 | 42'-4" | 12903 | 4'-4" | 1321 |
| 17 | 41'-4" | 12598 | 45'-1" | 13741 | 4'-4" | 1321 |
| 18 | 43'-10" | 13360 | 47'-10" | 14580 | 4'-5" | 1346 |
| 19 | 46'-4" | 14122 | 50'-7" | 15418 | 4'-5" | 1346 |
| 20 | 48'-10" | 14884 | 53'-4" | 16256 | 4'-6" | 1372 |
| 21 | 51'-4" | 15646 | 56'-1" | 17094 | 4'-6" | 1372 |
| 22 | 53'-10" | 16408 | 58'-10" | 17932 | 4'-6" | 1372 |
| 23 | 56'-4" | 17170 | 61'-7" | 18771 | 4'-7" | 1397 |
| 24 | 58'-10" | 17932 | 64'-4" | 19609 | 4'-7" | 1397 |
| 25 | 61'-4" | 18694 | 67'-1" | 20447 | 4'-8" | 1422 |
| 26 | 63'-10" | 19456 | 69'-10" | 21285 | 4'-8" | 1422 |
| 27 | 66'-4" | 20218 | 72'-7" | 22123 | 4'-8" | 1422 |
| 28 | 68'-10" | 20980 | 75'-4" | 22962 | 6'-11" | 2108 |
| 29 | 71'-4" | 21742 | 78'-1" | 23800 | 6'-11" | 2108 |
| 30 | 73'-10" | 22504 | 80'-10" | 24638 | 7'-0" | 2134 |

* See Dimensional Notes below

| MAXAM+ Overall Seat Height | | | | | | |
|----------------------------|----------------------------|----------------|-------------------------|----------------|----------|----------------|
| Number of Rows | 9 ⁵ ⁄8" Rise | 244 mm Rise | 115⁄8" Rise | 295 mm Rise | 16" Rise | 406 mm Rise |
| 2 | 2'-2 ⁵ /8" | 676 | 2'-4 ⁵ /8" | 727 | 2'-9" | 838 |
| 3 | 3'-01/4" | 921 | 3'-41/4" | 1022 | 4'-1" | 1245 |
| 4 | 3'-9'/8" | 1222 | 4'-3'/8" | 1318 | 5'-5" | 1651 |
| 5 | 4'-71/2" | 2121 | 5'-31/2" | 1613 | 6'-9" | 2057 |
| 6 | 5'-5 ¹ /8" | 1654 | 6'-3 ¹ /8" | 1908 | 8'-1" | 2464 |
| 7 | 6'-2 ³ /4" | 1899 | 7'-2 ³ /4" | 2203 | 9'-5" | 2870 |
| 8 | 7'-0 ³ /8" | 2143 | 8'-2 ³ /8" | 2499 | 10'-9" | 3277 |
| 9 | 7'-10" | 2388 | 9'-2" | 2794 | 12'-1" | 3683 |
| 10 | 8'-7 ⁵ ⁄8" | 2632 | 10'-15/8" | 3089 | 13'-5" | 4089 |
| 11 | 9'-51/4" | 2877 | 11'-11/4" | 3385 | 14'-9" | 4496 |
| 12 | 10'-2 //8" | 3121 | 12'-0 //8" | 3680 | 16'-1" | 4902 |
| 13 | 11'-01/2" | 3366 | 13'-01/2" | 3975 | 17'-5" | 5309 |
| 14 | 11'-10 ¹ /8" | 3610 | 14'-0 ¹ /8" | 4270 | 18'-9" | 5715 |
| 15 | 12'-7 ³ ⁄4" | 3854 | 14'-113/4" | 4566 | 20'-1" | 6121 |
| 16 | 13'-5 ³ /8" | 4099 | 15'-11 ³ /8" | 4861 | 21'-5" | 6528 |
| 17 | 14'-3" | 4343 | 16'-11" | 5156 | 22'-9" | 6934 |
| 18 | 15'-0 ⁵ ⁄8" | 4588 | 17'-105⁄8" | 5451 | 24'-1" | 7341 |
| 19 | 15'-101⁄4" | 4832 | 18'-101⁄4" | 5747 | | |
| 20 | 16'-7 //8" | 5077 | 19'-9 ⁷ /8" | 6042 | | |
| 21 | 17'-51/2" | 5321 | 20'-91/2" | 6337 | | |
| 22 | 18'-3 ¹ /8" | 5566 | 21'-9 ¹ /8" | 6633 | | |
| 23 | 19'-0 ³ ⁄4" | 5810 | 22'-8 ³ /4" | 6928 | | |
| 24 | 19'-10 ³ /8" | 6055 | 23'-8 ³ /8" | 7223 | | |
| 25 | 20'-8" | 6299 | 24'-8" | 7518 | | |
| 26 | 21'-5 ⁵ ⁄8" | 6544 | | | | |
| 27 | 22'-31⁄4" | 6788 | | | | |
| 28 | 23'-0 //8" | 7033 | | | | |
| 29 | 23'-101/2" | 7277 | | | | |
| 30 | 24'-81/8" | 7522 | | | | |



Sustainability

At Hussey Seating, respecting the landscape we live in—and the hard work and well-being of the people we work with—has always been in our DNA and part of our heritage. Our commitment to environmentally friendly business practices has taken many forms over the years as standards and technology have changed.

In the 1970s, when the rest of the nation began to become more environmentally aware, we had already laid walking trails and planted a tree farm on our beautiful Maine campus. Today, going green means developing environmentally friendly paints and finishes, sourcing sustainable woods and metals, going beyond local and national regulations in clean manufacturing and waste disposal, and making deliveries on time while reducing our carbon footprint. We reduced our air emissions by 90% while tripling our seating business, so we know green business is good business.

Hussey seating solutions come in a wide range of colors—but every day our seats get greener. If you'd like to learn more about our sustainability efforts, please visit our website at www.husseyseating.com/sustainability

* DIMENSIONAL NOTES:

1. The Open Dimension of bleacher is increased by the depth of front steps when required to access the aisles on front-loaded seating systems. a. MAXAM Add: 11 ¾" (298mm) to Open Dimension w/ CourtSide Seats b. MAXAM+ Add: 1'-3 ¾" (400mm) to Open Dimension w/ CourtSide Seats

- c. MAXAM+ Add: 1'-4 1/2" (419mm) to Open Dimension w/ Chairs

2. Open and Closed Dimensions are for wall attached application.

- a. For Portable Application Add: 2 ¼" (57mm) to Open and Closed Dimensions b. For Free Standing Application Add: 2 ¼" (57mm) to Open and Closed Dimensions
- For Reverse Fold Application Add: 2 1/4" (57mm) to Open Dimension C.
- d. For Reverse Fold Application Add: 2 ¼" (57mm) + Row Spacing to Closed Dimension
- For Recessed Application Add: 6" (157mm) to Closed Dimension for Minimum Recess Depth

3. The Open Dimension of bleacher is increased by the depth of front steps when required to access the aisles on front-loaded seating systems

- a. MAXAM Add: 13" (330mm) to Open Dimension
- b. MAXAM+ Add: 1'- 4¹/₂" (419mm) to Open Dimension
- 4. For Recessed Applications Add: 2 ¼" (64mm) to seat height for minimum recess height.
- 5. The chart above identifies Maximum number of rows for wall attached section lengths 16'-6" (5029mm) or greater.

6. SPECIAL NOTE: For complete dimensional charts referring to smaller sections and other applications including product limitations please reference FASTFACTS or ask your local dealer for details.

MXP[™] & Hussey Seatway

MXP and Hussey Seatway are customized to your specifications with the following standard dimensions:

MXP

Row Rise: 4 - 24" (102 - 610 mm) Row Spacing: 32 - 36" (813 - 914 mm) Tapered Sections: Up to 221/2 degrees

Seatwav™

Row Rise: 10¹/₄" (260 mm), 11" (280 mm), 11⁷⁄₃" (300 mm), 12⁵⁄₃" (320 mm) Row Spacing: 33¹/₂" (850 mm), 35³/₈" (900 mm), 36" (915 mm)



The mark of responsible forestry

Resources

For all of our Telescopic accessories, surface materials, fast facts, evironmental data sheets and more go to HusseySeating.com.

News & Updates

| Web: | HusseySeating.com |
|-----------|---|
| Facebook: | facebook.com/HusseySeating |
| Twitter: | twitter.com/husseyseating |
| YouTube: | youtube.com/user/hscpublic |
| LinkedIn: | linkedin.com/company/hussey-seating-company |

Warranty

Our factory-backed warranty is the best in the industry.

Interior Warrantv Limited Lifetime: structure 5 years: components

Exterior Warranty

Limited Lifetime: structure 5 years: components 3 years: foam, powder coat finish

1 year: upholstery stitching and thread, polymer finish

Expert Support

It's standard equipment on every Hussey product.

- Safety Inspections
- Service Contracts
- Accessories
- Custom Fabrication
- Factory-Certified Parts
- Renovation & Repair

Toll-Free (USA) 1.800.353.3308

www.husseyseating







Hussey Seating Company[™]

The Hussey Seating Company story dates back to 1835 with William Hussey's tremendously successful plow design, and thus, the Hussey Plow Company was born. As times changed over the next sixty years, the family set about reinventing the business, evolving into the company that is now seating the world. Today, under the sixth generation of family leadership, Hussey Seating Company is proud to be known as the leading manufacturer of seating solutions throughout the world – in stadiums, arenas, schools, universities, colleges, places of worship and anywhere people gather.

Your partner for seating solutions.













38 Dyer Street Extensio

North Berwick, Maine 03906 Toll Free (USA) 1.800.341.04 Tel: +1.207.676.2271 Fax: +1.207.676.2222 Info@husseyseating.com www.husseyseating.com

Asia-Pacific Hussey Asia-Pacific www.husseyasiapacific.com

1017 Hussey Seating Company. All rights reserved. Hussey Seating™, MAXAM®, MAXAM+™, Clarin®, Metro™, XtremeLogo™, Stepns™, CourtSigns™, CourtSides™, Flex-Row™, Posi-Lock™ and Powerglide™ are registered trademarks of Hussey Seating Company.



